

Seeing Red: Tracking the Global Pandemic in Real-time with the Johns Hopkins University CSSE Dashboard

Ensheng Dong

Ph.D. Candidate, Louis M. Brown Engineering Fellow
The Center for Systems Science and Engineering (CSSE)
Department of Civil and Systems Engineering (CaSE)
Member of the Infectious Disease Dynamics (IDD) Group at
Bloomberg School of Public Health (SPH)
Johns Hopkins University

Last Updated at (M/D/YYYY) 11/8/2021, 9:21 PM

Total Cases 250,316,153

5,055,359

Total Deaths

Total Vaccine Doses Administered 7,286,100,235

28-Day Vaccine Doses Administered 702,546,234

| Deaths by Country/Region/Sovereignty

US 28-Day: 39,956 Totals: 755,634

United Kingdom 28-Day: 4,097 142,293 Totals:

Russia 28-Day: 29,665 Totals: 243,405

Turkey 28-Day: 5,947 72,314 Totals:

Ukraine 28-Day: 14,325 Totals: 77,156

Germany 28-Day: 2,350 96,599 Totals:

India 28-Day: 10,275 461,057

Romania 2 | 11,335 28-Day: Totals:

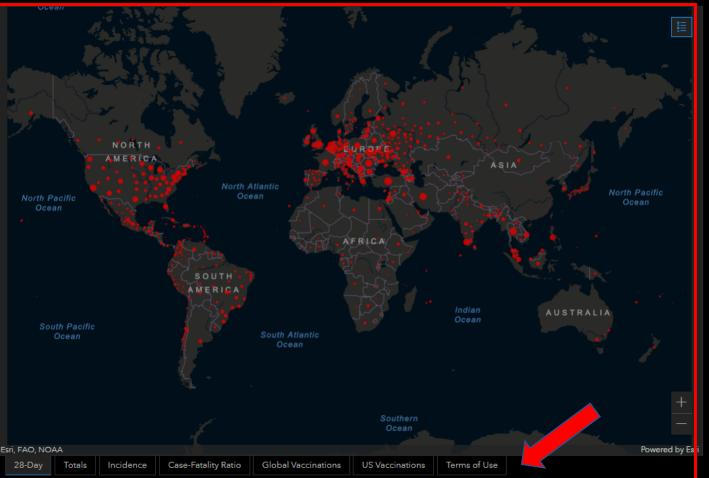
Brazil 28-Day: 8,436 Totals: 609,573

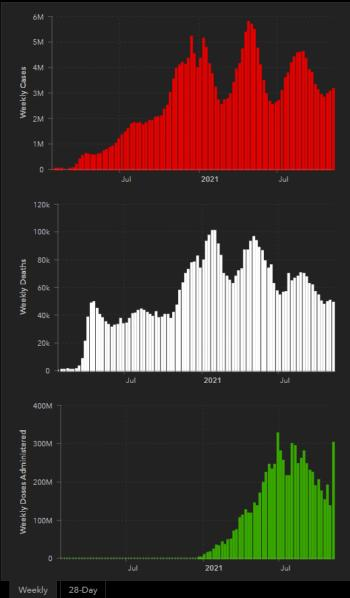
Iran 4,707 28-Day: 127,439

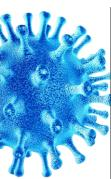
Thailand 28-Day: 5 | 1,973 Admin1 Admin2 Admin0

28-Day Cases

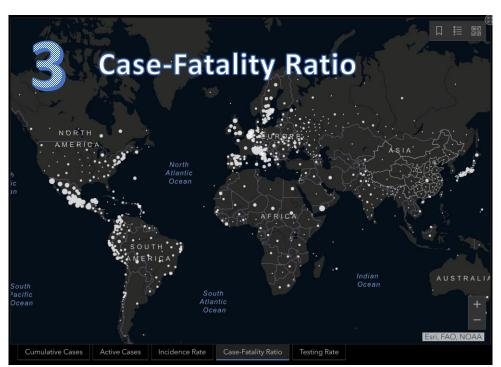
28-Day Deaths 196,141

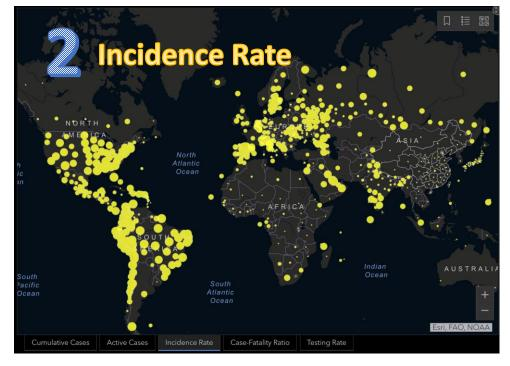




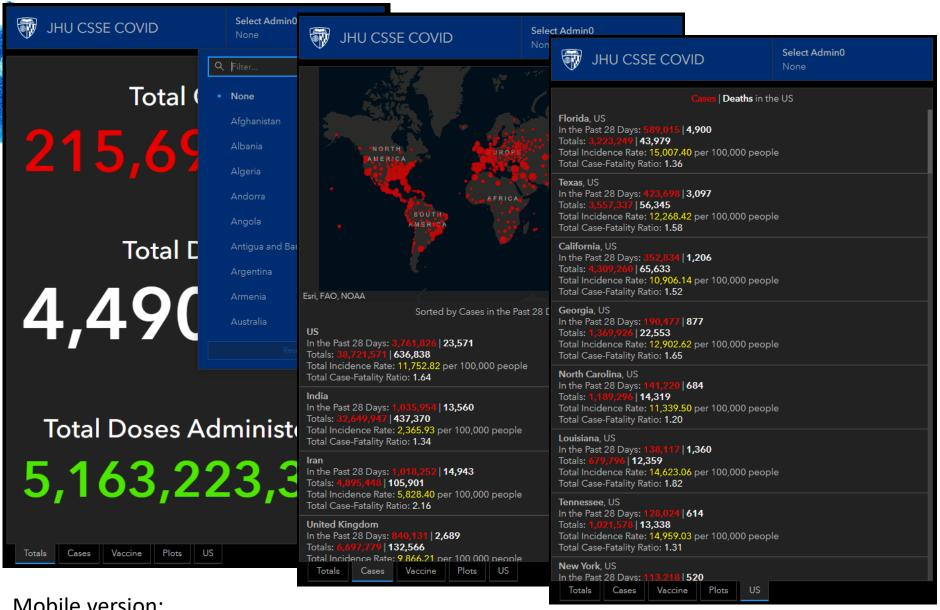














Mobile version:

https://www.arcgis.com/apps/opsdashboard/index.html#/8532 0e2ea5424dfaaa75ae62e5c06e61









More Data



TIMELINE OF JHU COVID-19 **DASHBOARD** DEC BE NAMED COVID-19. JAN FIRST DEATH JAN CDC CONFIRMS FIRST US COVID-19 CASE JAN JAN WUHAN CITY

Dashboard Inception





Data, Data, Data


Data pipeline, automation, anomaly detection, etc.

The Ever-evolving Architecture



Open Source Data





Data Service APIs

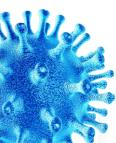
Multi-Stage ETL

Anomaly Detection & Recovery

Human Machine Teaming

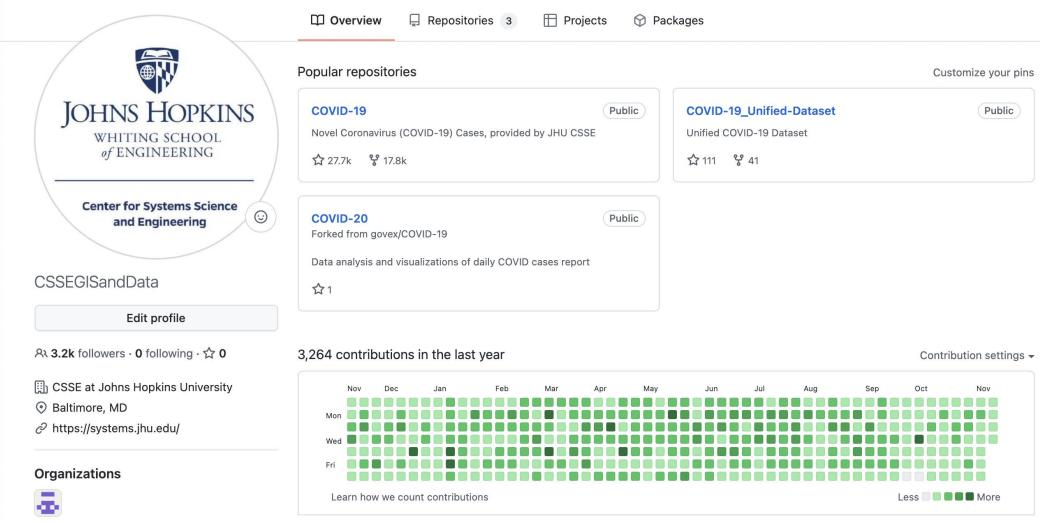
Comprehensive Data Curation





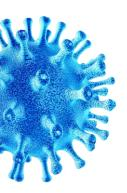
Where to find the raw data?

https://github.com/CSSEGISandData/COVID-19



Please cite our Lancet Article for any use of this data in a publication:

An interactive web-based dashboard to track COVID-19 in real time



Yes, everyone can use it!

















The Washington Post













































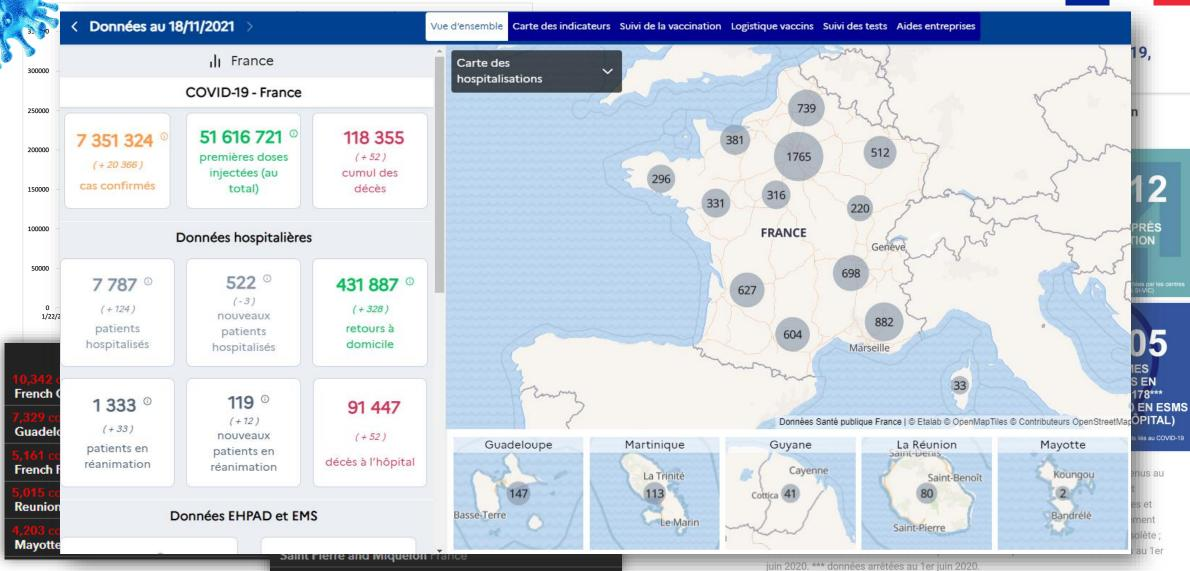


Challenges

Data validation, back distribution, correction, etc.



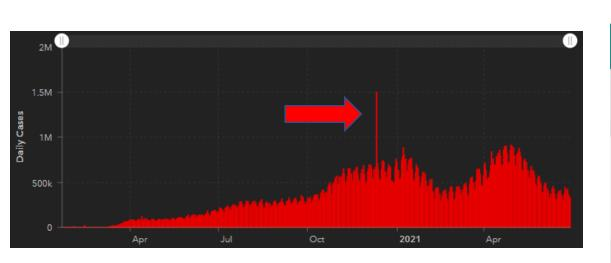
"Mysterious" French Data





Turkish Spike



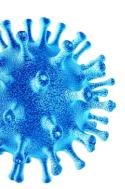


Contact us if you know something:

@JHUSystems



					Homepage	Gene
Date	Total Number of Tests	Total Number of Patiens	Total Number of Deaths	Pneumonia Rate in Patients (%)	The Number of Seriously III Patients	
Dec 11, 2020	20.709.452	1.780.673	15.977	3,1		5.952
Dec 10, 2020	20.500.579	1.748.567	15.751	3,1		5.943
Dec 9, 2020	20.294.377	558.517	15.531	3,1		5.901
Dec 8, 2020	20.089.966	552.304	15.314	3,1		5.882
Dec 7, 2020	19.888.747	545.711	15.103	3,1		5.836



Null Island and Privacy Concerns

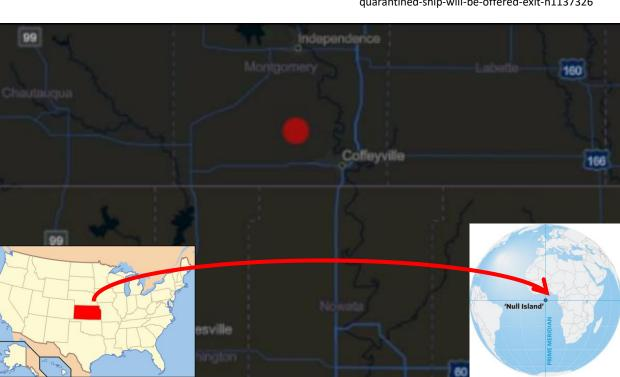
Local Coronavirus Confusion Cleared Up By Johns Hopkins

Cham Castian

Posted: 7:25 PM, Feb 25, 2020 Updated: 9:38 PM, Feb 25, 2020

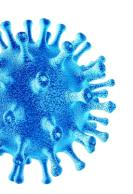








https://www.nbcnews.com/news/world/more-americansquarantined-ship-will-be-offered-exit-n1137326



When to update?



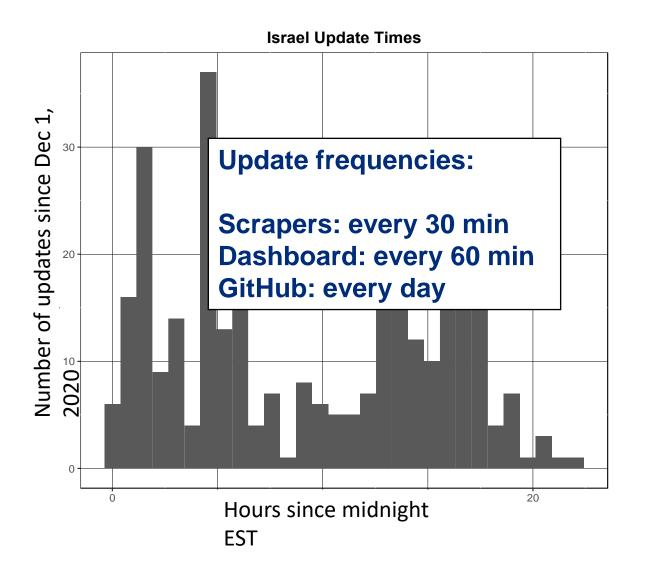
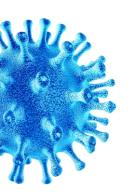
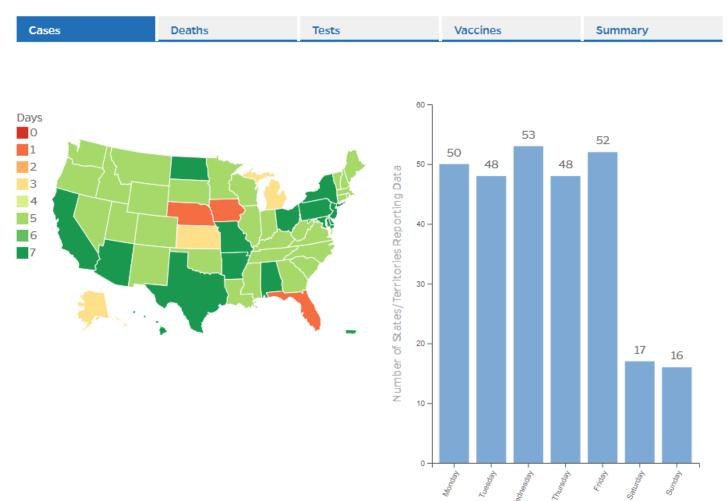


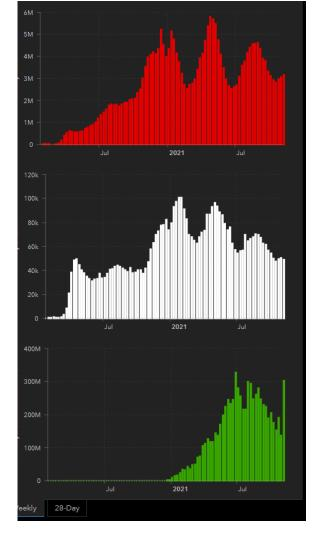
Image courtesy of Jeremy Ratcliff (Oxford, APL)



Changing Reporting Frequency


Days per week data is reported







Cyberattack



Subscribe To DCist Daily And Get The Latest Local News In Your

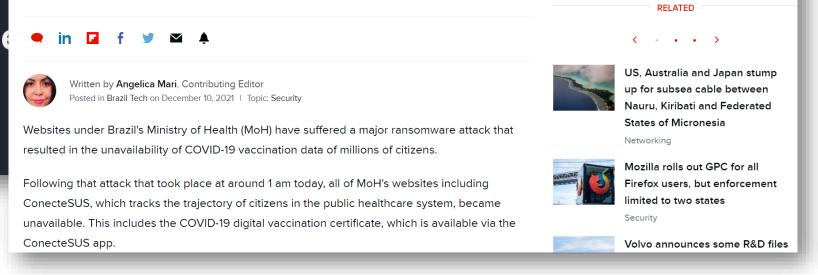
DEC 6, 3:41 PM

Maryland Health Departme Cyberattack



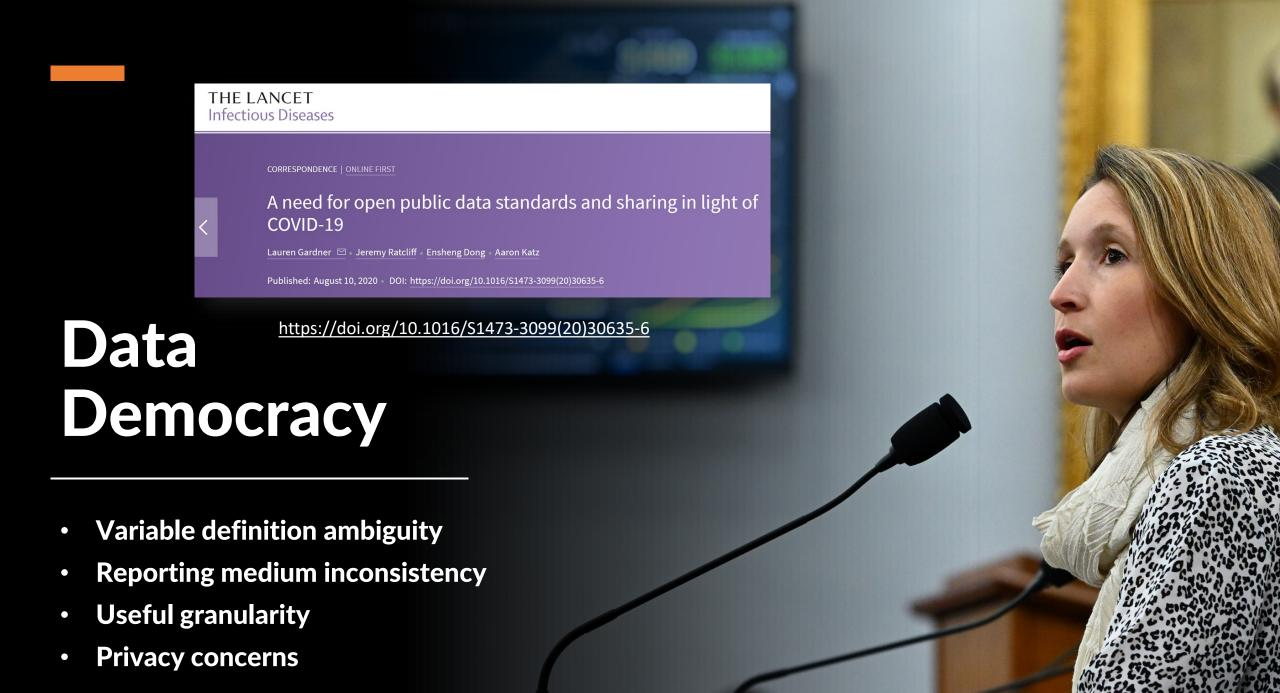
Brazilian Ministry of Health suffers cyberattack and COVID-19 vaccination data vanishes

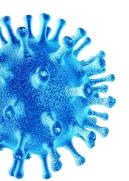
Hackers claimed to have copied and deleted 50 TB worth of data from internal systems.



Data Standardization and Democratization

Thoughts on Global Public Health Data Transparency





Acknowledgements



Center for Systems Science and Engineering





























Website: https://systems.jhu.edu Twitter: @JHUSystems